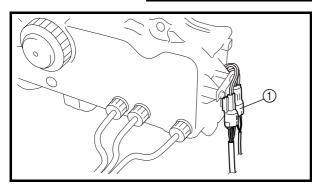
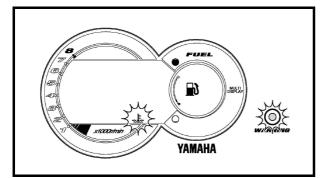
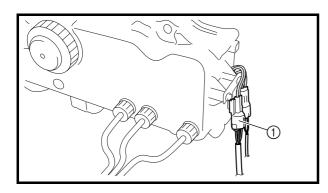
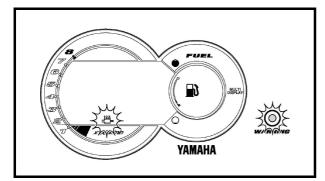


INDICATION SYSTEM









Engine overheat warning indicator

- 1. Check:
 - Engine overheat warning indicator Does not operate → Replace the multifunction meter.

Checking steps:

- Start the engine.
- Disconnect the cooling water temperature sensor coupler ①.
- Check that the warning light comes on and that the engine overheat warning indicator is displayed.

Exhaust temperature warning indicator

- 1. Check:
 - Exhaust temperature warning indicator Does not operate → Replace the multifunction meter.

Checking steps:

- Disconnect the exhaust temperature sensor coupler ①.
- Start the engine and warm it up for more than 2 minutes at 4,000 r/min.
- Check that the warning light and exhaust temperature warning indicator blink and that the buzzer sounds intermittently when the engine is started.

E